

# **COFFEE COUNTY**

SCHOOL SYSTEM SNAPSHOT: 2020 EDITION\*
400 Reddoch Hill Road | Elba, AL 36323 | (334) 897-5016

Superintendent

Kevin Killingsworth

**Board Members** 

Brian R. McLeod, Galen L. McWaters, Mike Bailey, Brandi W. Carr, Larry C. Eddins, Wendy B. Massey, Eric Payne

#### By the Numbers

	Schools <sup>1</sup>	4
Ų,	Students/ADM <sup>2</sup>	2,204
×	Free & Reduced Lunch	60%
	Community Eligibility Program	38%
	Number of Route Buses <sup>3</sup>	26
•	State-Funded Buses <sup>4</sup>	88%
	Students Bused	1,179
Å	Full-Time Employees	229
"	Teachers	121
	Principals/ Assistant Principals	8
	Counselors	6
	Librarians	4
	Other Certified Employees	11
	Support Personnel	79

<sup>&</sup>lt;sup>1</sup> Schools with enrollment, including Alternative and Career Technical Education



\$1,431,147

Cost of One Month's Operation <sup>5</sup>

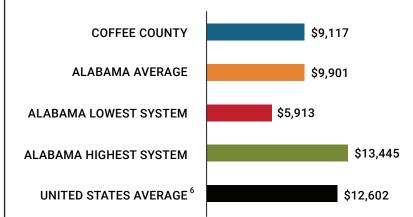


4.51

Number of Months Reserve Balance

# **Compare Your School System**

**Total Per-Pupil Expenditures (PPE)** 



# **Coffee County**

**Per Pupil Expenditures** 

Federal PPE Rank 77

State PPE Rank 63

Local PPE Rank 104



Per Pupil Expenditures among 137 systems

OVERALL SYSTEM RANK 110

 $<sup>^{\</sup>rm 2}$  Average Daily Membership

<sup>&</sup>lt;sup>3</sup> Data collected in FY16 and used for FY18 funding

 $<sup>^{\</sup>rm 4}$  Percent of school system bus fleet renewal eligible for state funding

 $<sup>^{\</sup>rm 5}$  Calculation excludes Transportation Fleet Renewal and Public School Fund Capital Outlay

<sup>&</sup>lt;sup>6</sup> 2017-2018 NEA Rankings of the States

# **School System Revenue**

#### How was your school system funded?1

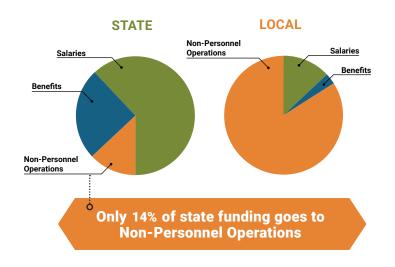


#### **School System Spending**

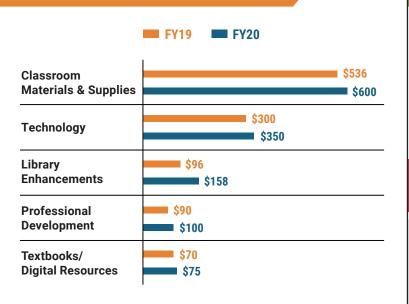
How did your school system spend state & local dollars?

	STATE SPENDING <sup>2,3</sup>	LOCAL SPENDING <sup>2</sup>
Salaries	\$9,080,141	\$298,627
Benefits	\$3,656,664	\$64,660
Non-Personnel Operations	\$2,000,872	\$2,022,542
TOTAL	\$14,737,676	\$2,385,829

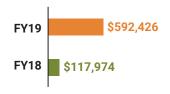
Revenues and expenditures may contain nominal variances



# **Instructional Support**



## **Educational Advancement** & Technology Fund



<sup>4</sup>These one-time supplemental funds may be used for repairs and deferred maintenance, classroom instructional supplies, insurance for facilities, transportation, technology and school safety measures.

## **System Debt**

TOTAL DEBT<sup>5</sup> **DEBT PER STUDENT** \$9,335,341 \$4,236

<sup>5</sup>The debt totals in system audit reports may differ due to audit adjustments



Sally Smith, J.D. **Executive Director** 

Lissa Tucker, J.D. Director of Government Relations 43 South Jackson Street Montgomery, Alabama 36104

1-800-562-0601 | AlabamaSchoolBoards.org



@AlaSchoolBoards f Facebook.com/AlabamaSchoolBoards

<sup>&</sup>lt;sup>2</sup> Does not include debt service or capital outlay

<sup>3</sup> Includes 10-mill match